#### FireSAT: Model vs Documents Alone

#### Space Systems Working Group INCOSE MBSE Challenge Team

Christopher L. Delp Jet Propulsion Laboratory California Institute of Technology Pasadena, California, U.S.A. <u>Chris.Delp@jpl.nasa.gov</u>



### Space Systems Working Group Team

- International Group of Engineers
- Commercial and Government
- Students/Academic Team
  - -MIT
  - Georgia Tech



#### Objective

- Can models (with documentation) improve communication, characterization, and specification of the system over documents alone?
- Can such a model achieve enough commonality to be reusable



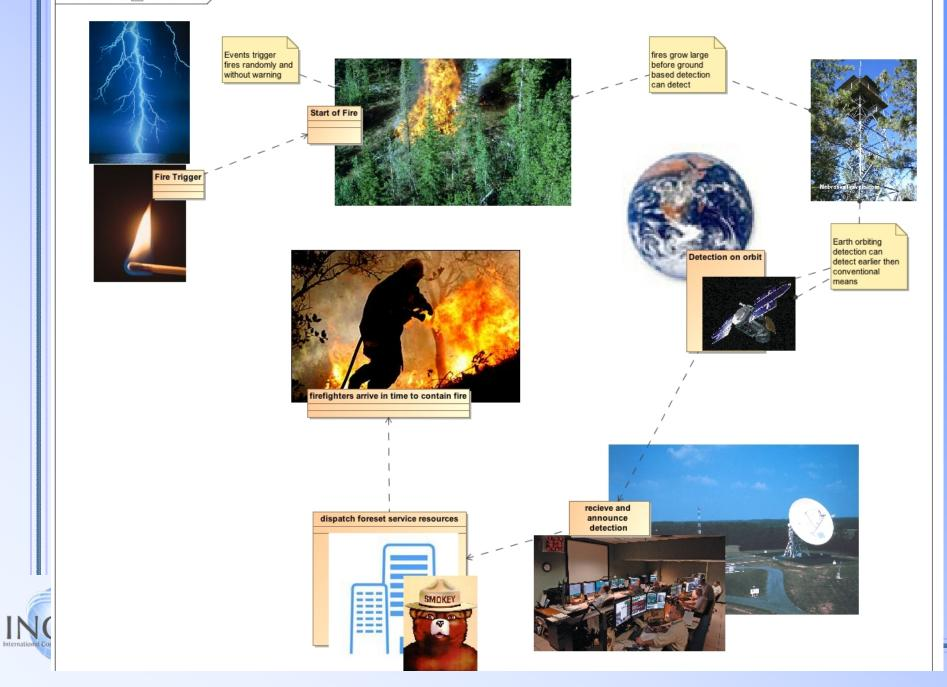
#### **FireSat Mission**

## • FireSat Example (From Space Mission Analysis and Design (SMAD), Third Edition, by Wiley J. Larson and James R. Wertz (editors).)

- Realistic and sharable
- A mission to detect identify and monitor forest fires from orbit
- Widely regarded as definitive text on space systems for concept/feasibility studies
- Examples are sufficiently detailed to create models



#### package Concept[ 🔀 Concept Sketch ]



#### Approach

- Treat book as documented design set
  - Information "siloed" by discipline
  - Various expert authors conflicting perspectives
  - NOT a critique of the books content, format
    - Special thanks to Wertz and Larson!
- Compare Model to Documents
- Capture reusability
  - Same intent as book
  - Provides compelling demonstration of MBSE
  - Provide as a resource for anyone doing Space Systems engineering



#### Wymorian MBSE

- Wymore Documents explicitly tied to system models
  - 1. Problem Situation
  - 2. Operational Need
  - 3. System Requirements
  - 4. System Requirements Validation
  - 5. Concept Exploration
  - 6. System Functional Analysis
  - 7. System Physical Synthesis
- Commutative property does not apply
  - Systems engineers make these documents DOES NOT imply that making these documents means you are doing Systems Engineering.

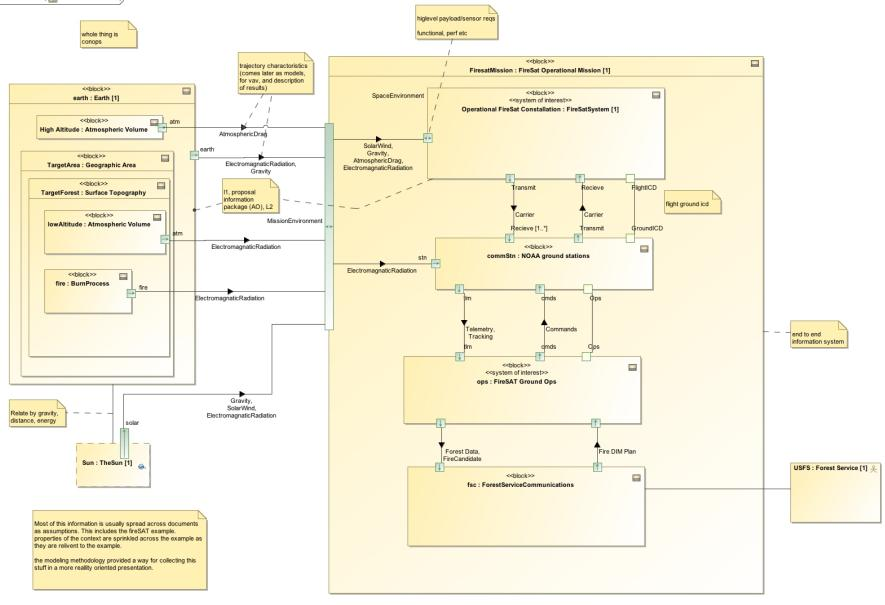


### Types of Document-based Information in FireSAT

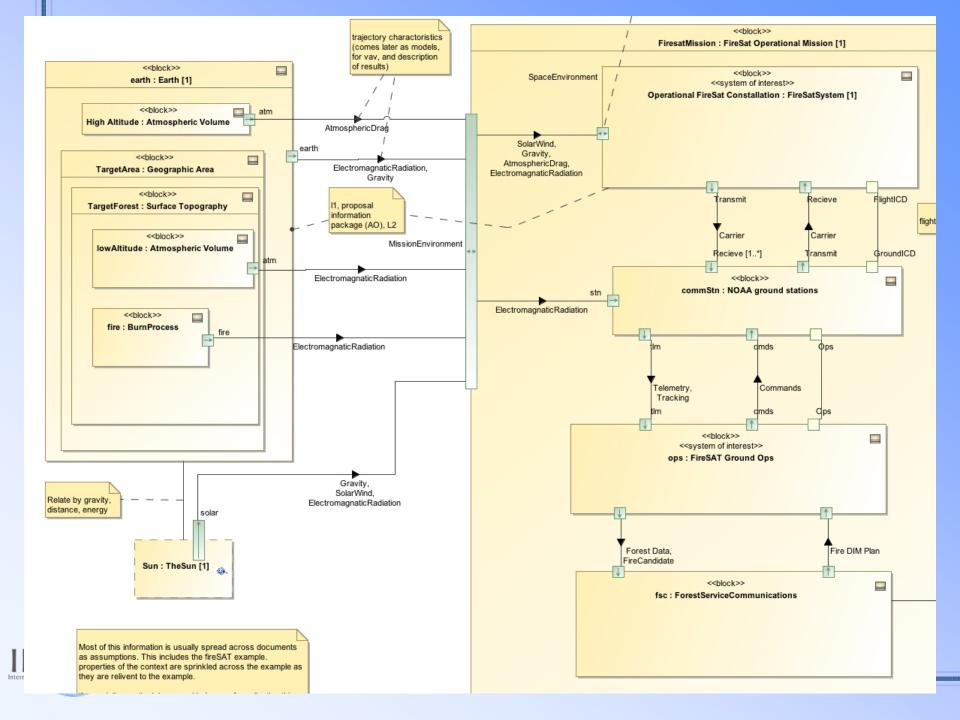
System Documents	FireSAT Example
Concept of Operations	Mission Objective, system requirements
Requirements (SRDs, FRDs etc)	system requirements
Interfaces (ICDs etc)	Data flow diagram, system requirements
Functional Designs	Power functional decomposition
Analysis-specific engineering reports (trades, reliability etc)	Solar Array selection
End-to-end Information systems spec	Data flow diagram



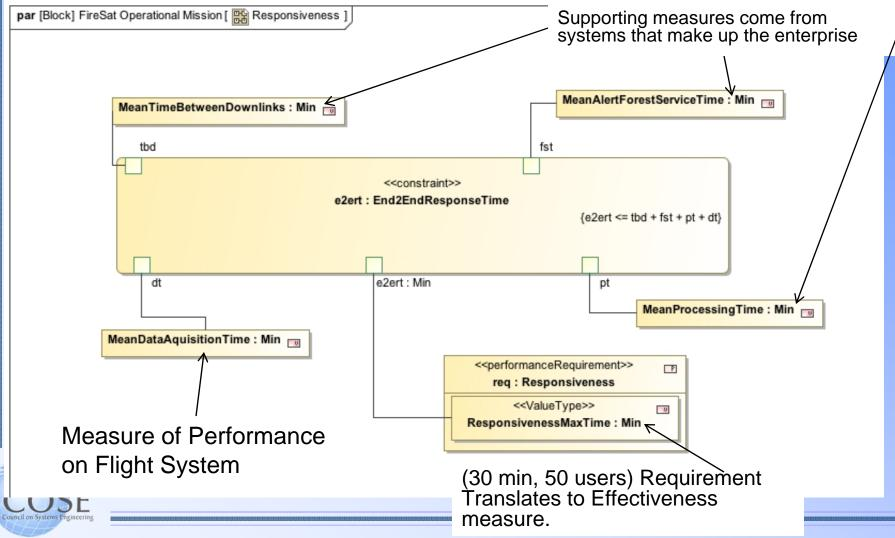








#### Mission Requirements and Measures Of Effectiveness



#### **Parametrics** Issues

- Would like to be be able to see instance values on these
- Stronger connection between requirements and model properties



#### Affects

- Responsiveness <-> Coverage
- Coverage <-> Orbit Design
- Orbit Design <-> Power Design



#### Mission Orbit/Trajectory Design

par [Block] OperationalOrbit [ 🎇 OperationalOrbit ]

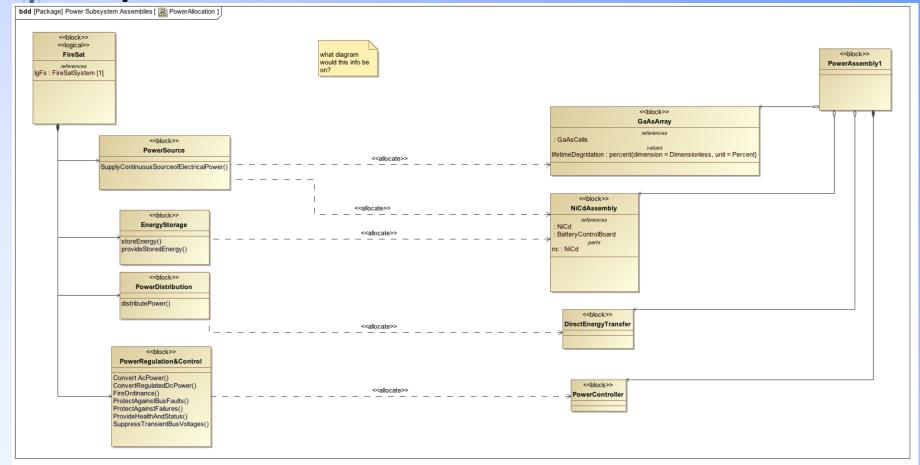
	earthAsAPoint : PlanetCenteredInertialFrame	
fire	sat : SC_Ephemeris_Relative_Earth [1] Origin : SpaceOrigins	
	DistanceFromCenterOrbit_Focii : Real	
	RightAscensionOfAscendingNode : Real	
	VelocityVector : Real	
	Inclination : Real (r = a*(1-e^2)/(1+e*cos(ae))	ta))}
	TrueAnomaly : Real	
	Eccentricity : Real a	
	SemimajorAxis : Real u r	
	MagnitudePostionVector : Real	
	ArgumentOfPerigee : Real	
	FlightPathAngle : Real	

#### Parametrics and Activities

- Want to show how a function or goal (delta-v) causes a change in the orbit
- Cant show this
  - putting activity on IBD creates separate usage (meaning is unclear)
  - No way to bridge properties onto activity diagram at all
- It is often desirable to show constraints on functions
- Constraints and activity blocks live in harmony on BDDs why not IBDs and Activity diagrams?
- At the end of the day you have a tree of parts and the leaves are all functions, properties and constraint properties
  - SysML should be consistent in combining these depictions



# Functional descriptions and requirements



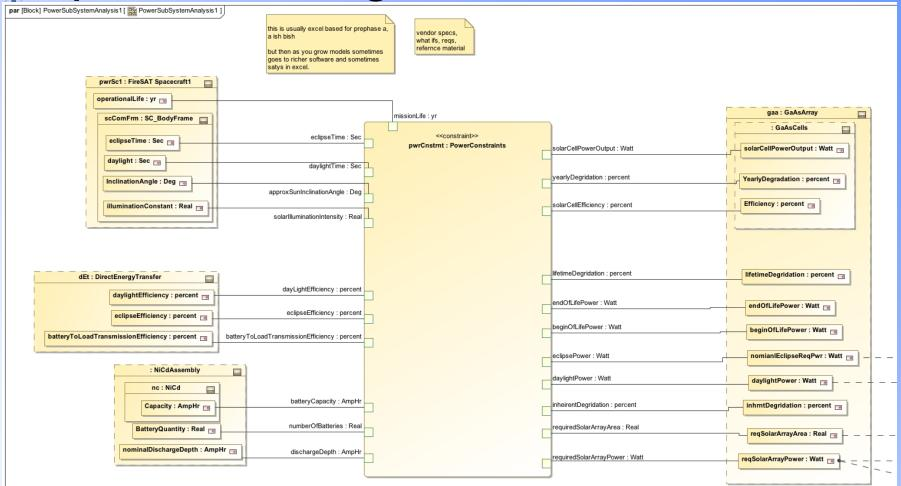


#### **Activities Issues**

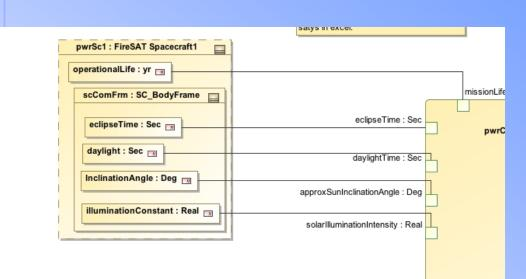
- Not clear why activities allocated or composed into a blocks are different then operations.
  - Inconsistent
  - leads to lots of extra linking and mapping or just disconnects in model
- Would prefer actions to be like parts
  - Use same on activity or IBD

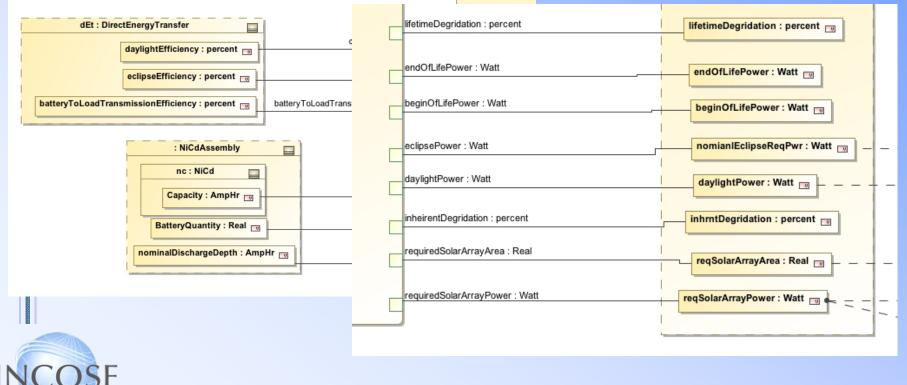


#### **Specific Configuration**

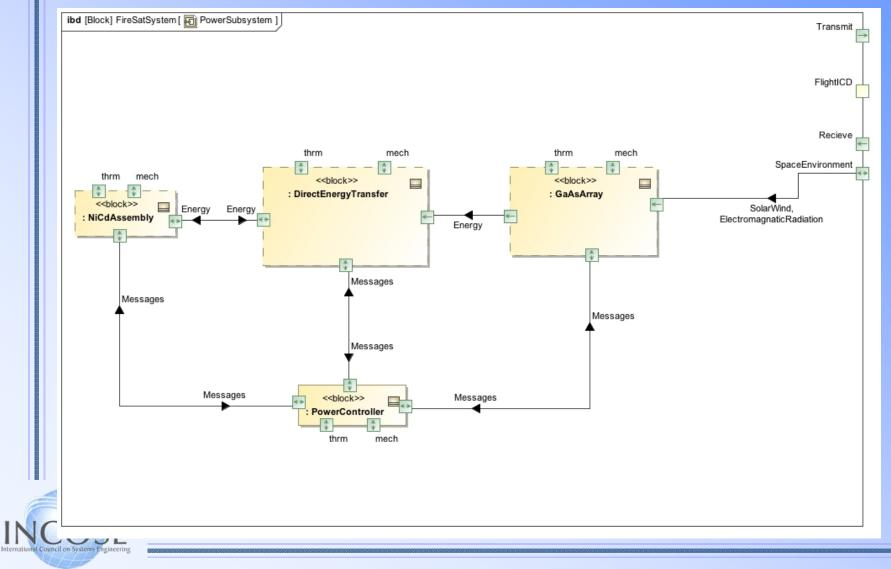


Activities or state models would be useful to show change say from different modes of spacecraft





#### **Physical Synthesis**



#### Model Reuse Benefits

- Understanding model reuse at an early stage
  - Becomes a proven set of common modeling tools
  - Extends value of effort
  - Simplifies overall modeling effort
  - Library is testable

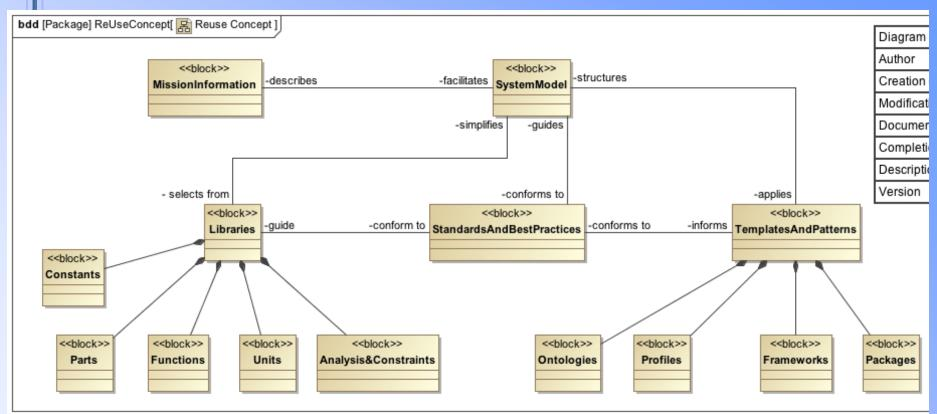


#### Space Systems Model Library

- A collection of reusable artifacts expressed in SysML and various numerical implementations (e.g. Matlab scripts)
  - Thermal, Mechanical, Power etc
  - Functions, Parts etc
- Resource for facilitating MBSE in Space Systems
- Envision a "tool kit" and "building blocks"

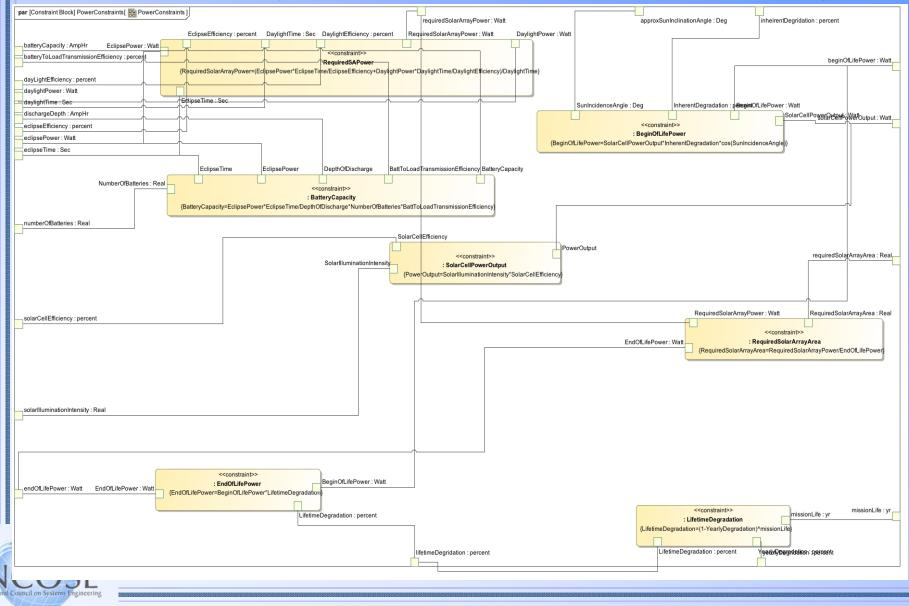


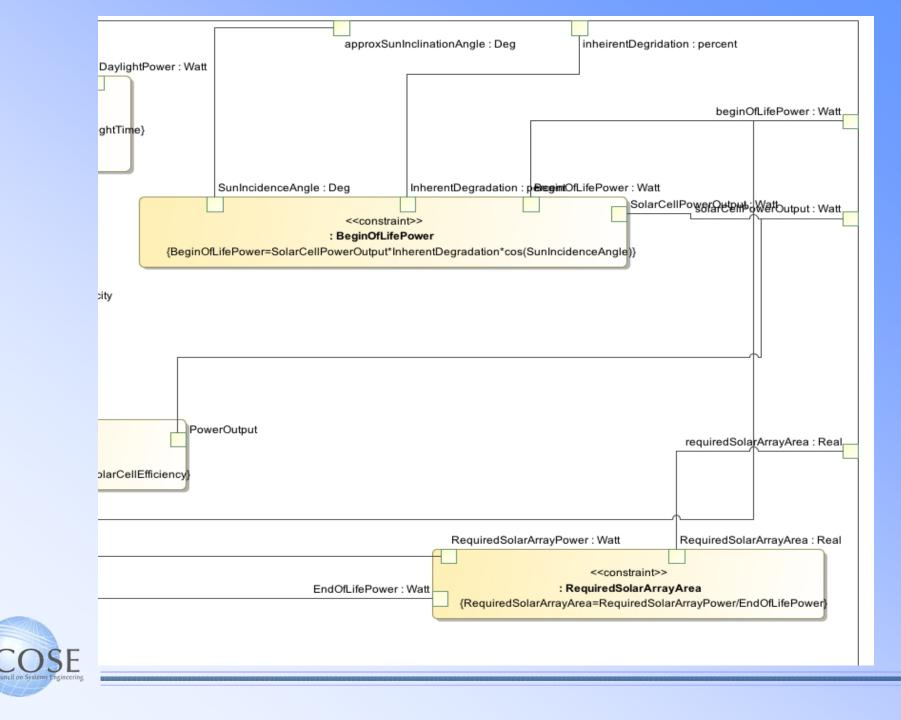
#### Model Reuse





#### **Power Analysis from Reusable Library**





#### Lack of Robust Model Interchange

- Library is stuck in tool of implementation
- Tools for testing are limited
- Need rules (pre-processing) to ensure built as intended
- No way to tell what fidelity will be provided
- No way to know when it is appropriate to use library elements
- Is ontology the Solution?

#### Parametrics Equation expression

- Desired to show "mathematical symbols"
- Have list of appropriate solvers within constraint
- TABLES
  - Toggling between diagrams and tables of values and equations is HIGHLY desirable
- Sets of alternatives are pain-staking to represent



#### Timing, Timelines and Time

- Desire to express states, functions, events etc on a timeline
- No way in SysML to account for time as a first-class element of the model
- Would be very useful to have time related info at least on activities (duration, etc – like a PERT chart)
- Suggestion: Parametrics are part of structure and behavior, make time the 4<sup>th</sup> pillar

#### Useability

- Many Systems Engineers don't have a lot of software/language background
- SysML tools are built on Software tools
  - Many assumptions
  - Software versioning tools
  - Lots of manual stuff
  - Poor support for making Systems Engineering work products – Documents
  - Where are my tables?



#### What next

- Look at profiling time based examples
- Explore some more state analysis examples
- Rich future for SysML execution

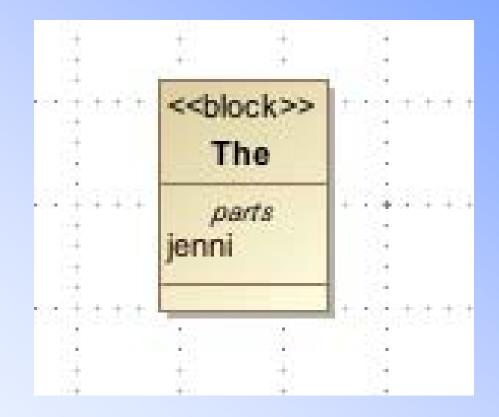


#### References

- 1. Estefan, J. Survey of Model-Based Systems Engineering Methodologies. INCOSE MBSE Focus Group Document. May 25, 2007.
- 2. Hassan, R. "Comparison of Sampling Techniques for Reliability-based Optimization of Communication Satellites Using Genetic Algorithms". AIAA 2003-1332. Jan 2003.
- 3. Ingham M., Rasmussen, R. "Generating Requirements for Embedded Systems Using State Analysis". IAC-04-IAF-U.3.A.05
- 4. De Koning H. P. "INCOSE Model Based Systems Engineering Grand Challenge. Proposed Contribution of the Space Systems Working Group". V1.0, 2007, May 17.
- 5. Kordon M., Wall, S. "Model-Based Engineering Design Pilots at JPL."
- 6. Kordon M., Wood E. "Multi-Mission Space Vehicle Subsystem Analysis Tools". Vol. 8-3699. IEEE Aerospace Conference Proceedings, Big Sky, MT., March 2003.
- 7. Martin J., Simpson T. "A Monte Carlo Method for Reliability-Based Design Optimization." AIAA 2006-2146.
- 8. Terrile, R. "Automated Design of Spacecraft Telecommunications using Evolutionary Computational Techniques".
- 9. Satellite Systems Engineering 16.851 MIT Aero/Astro Dept. "FireSAT: A Description of a Systems Based Satellite Optimization Model." INCOSE International Workshop, January 2008.
- 10. Wertz, J. Larson W. Space Mission Analysis and Design. 3rd edition. Microcosm Press: Hawthorne, CA. 2007.
- 11. Sandy's book
- 12. Wymore, W. Model Based Systems Engineering. CRC Press.
- 13. Chapman, Bahill, Wymore Engineering Modeling and Design. CRC Press.



#### **Back Up Slides**





#### What is State Analysis?

- A model-based systems engineering methodology
  - Based on familiar principles from control theory
  - Complementary to the functional decomposition approach
  - Intended to help address the complexity challenge
- It provides a methodical and rigorous approach for:

